

ONLY IN THEATERS JULY 29

OC LEAGUE OF ONLY IN THEATERS JULY 29 Soundtrack
Album on WATERTOWER

Soundtrack
Album on WATERTOWER

WATERTOWER

WAS WATER BROS.

WE WATER BROS. Ask an adult for help. **FRONT COVER** 

**ALL PETS HAVE SECRETS,** THEIRS ARE SUPER

Trim +

# SUPER-PETS STORY

KRYPTO THE SUPERDOG and Superman are inseparable best friends, sharing the same superpowers and fighting crime in Metropolis side by side. When Superman and the rest of the Justice League are kidnapped by LULU THE GUINEA PIG (telekinetic, all-powerful evil genius), KRYPTO THE SUPERDOG must

> convince a ragtag shelter pack — ACE THE BAT-HOUND, PB THE POTBELLY PIG, MERTON THE TURTLE and CHIP THE SQUIRREL—to master their

> > own newfound powers and help him rescue the superheroes.



KRYPTO THE SUPERDOG prides himself on being Superman's superpowered best friend—he can fly and has X-ray vision, heat vision, "freeze" breath and super hearing, just like his two-legged Kryptonian counterpart.



PB THE POTBELLY PIG has a heart even bigger than her adorable potbelly, which is outweighed only by her steadfast devotion to her Tailhuggers Animal Shelter family...and her superhero idol, Wonder Woman!



CHIP THE SQUIRREL is a spazzy scaredy-squirrel who suddenly gets the power to shoot lightning out of his paws! Now, the reluctant hero must overcome his fears—and find the will to power up.



**MERTON THE TURTLE must place** blind trust in her pack to point her in the correct direction—especially when she's suddenly gifted with the incredible power of super speed!



Sarcastic ACE THE BAT-HOUND has spent most of his life in Tailhuggers Animal Shelter. Strong and

seemingly invulnerable, he employs a tough-guy attitude that masks his soft underbelly.

LULU THE GUINEA PIG is a pint-sized villain determined to bust out of Tailhuggers Animal Shelter and exact her revenge on KRYPTO THE SUPERDOG and his best friend Superman.

# TABLE OF CONTENTS

- SUPER-PETS STORY
- **SUPER-FUN PET FACTS**
- MAKE YOUR OWN CAPE
- **CONNECT THE DOTS WITH KRYPTO THE SUPERDOG**
- **KRYPTO THE SUPERDOG CUTOUT MASK**
- WHICH SUPER-PET ARE YOU?

- ROW ACE THE BAT-HOUND CUTOUT MASK
- **A-MAZE-ING SUPER-PETS**
- PB THE POTBELLY PIG CUTOUT MASK
- **MATCH THE PET TO THEIR PRINTS**
- **LULU THE GUINEA PIG CUTOUT MASK** (R) DRAW KRYPTO THE SUPERDOG
- **FOLDABLE FORTUNE-TELLER**
- **(IB)** COLOR BY NUMBER
- **17** SOARING SUPER-PETS
- (19) CREATE YOUR OWN SUPER COLLAR
- (21) COLORING PAGES

# **COLORING PAGES**



# **SUPER-FUN PET FACTS**

### DID YOU KNOW THAT EVERY ANIMAL HAS A SUPERPOWER?

Here's some fun facts about the type of animals you'll meet in DC League of Super-Pets.



### DOGS

Dogs have up to 300 million sensors in their nose. By contrast, humans only have five million.



SOUIRRELS

Squirrels can fall from 100 feet without hurting themselves.



POTBELLIED PIGS

Pigs sweat on the tips of their noses and nowhere else. This is why they love to take mud baths.



**GUINEA PIGS** 

Baby guinea pigs can open their eyes up to two weeks before they're born—while they're still in their mother's womb.



TURTLES

Turtles have a hard shell, called a carapace, which acts like a shield and protects them from attacks.



CATS

Cats move both of their right legs first, then both of their left. Camels and giraffes are the only other animals that do this.



# MAKE A CAPE FOR YOU AND YOUR SUPER-PET

### What You'll Need:

- Safety Scissors
- Fabric (Three Feet by Two Feet)
- Small Velcro Strip
- Glue

### STEP

Take a piece of fabric (three feet by two feet) and fold it in half lengthwise. The folded side should be on your left, as shown, with the open side on your right. Before you cut it, ask an adult if it's okay.

### STEP 2

Cut, as shown, along the dotted lines. First, cut the edges and the curve at the top for your neck. Then, cut along the bottom for the curves of the cape. The scalloped edge will help you look like Batman.

### STEP 3

Unfold the fabric and add a small Velcro strip with glue to the top and bottom. This will help fasten the cape around your neck.

### STEP 4

If you have a patch or superhero emblem, ask an adult to help iron it on. Please see some samples here. Now you're ready to be a part of the Justice League!





Ask an adult for help.

© LEAGUE OF


**ONLY IN THEATERS JULY 29** 

© LEAGUE OF













# **MATCH THE PET TO THEIR PRINTS**

How well do you know these crime-fighting critters? See if you can match each paw-tograph with the right Super-Pet by drawing a line between them.



SUPERSETS

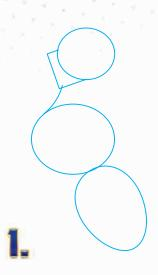
**ONLY IN THEATERS JULY 29** 

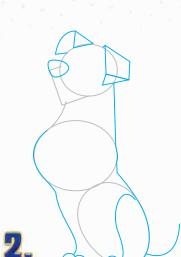
Trim +





# HOW TO DRAW KRYPTO THE SUPERDOG: A STEP-BY-STEP GUIDE

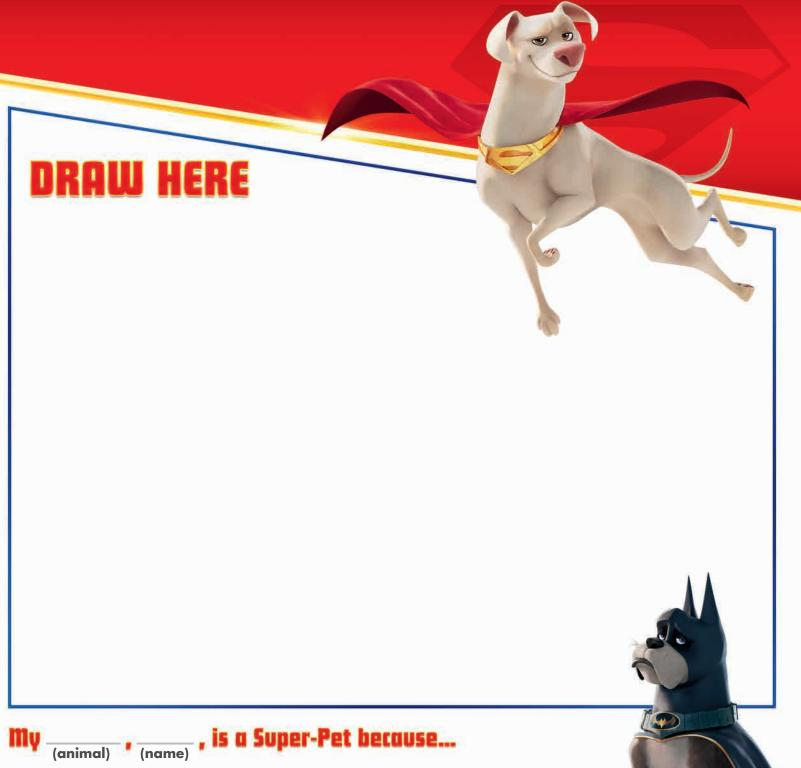
Practice your new drawing superpowers here!













DE LEAGUE OF SUPERISE

# **PUT SUPER-PETS IN YOUR HANDS**

The animals at Tailhuggers Animal Shelter have a lot to bark about (or purr or screech). Bring them to life with a custom fold-up fortune-teller and put the power of the Super-Pets in your hands.

### STEP 1

Cut the design from the page with safety scissors. Before you cut it, ask an adult if it's okay.

### STEP 2

FOLD 1

Fold the square in half with the image facing up. Then, unfold and crease in half in the other direction. Unfold again. Lay the paper with the image facing down, and fold each corner in toward the center. The colorful parts of your Super-Pets' heads should be facing up and you should have a smaller square than before. Flip the paper over, so the superhero logos are facing up.

### STEP 3

Fold each corner in again, creating a smaller square. When done, the Super-Pets' heads should be facing up again. Fold this new smaller square in half with the image facing in.

### STEP 4

Slip your fingers into the tiny folds so you can control your new Super-Pets and have fun!

# FOLD 2 FOLD 3 FOLD 4

# **COLOR BY NUMBER**

Color the Super-Pets by matching the number with the color.



Ask an adult for help.

# **SOARING SUPER-PETS**

# GET READY FOR A WHOLE NEW BREED OF HERO! HELP YOUR FAVORITE PETS FLY HIGH AND WATCH THEM TRANSFORM INTO SUPER-PETS!

### What You'll Need:

- Safety Scissors
- Yarn or Ribbon (Six Pieces in Varying Lengths Between Three to Nine Inches)
- Hole Punch
- Paper Plate
- Glue

### STEP 1

Prepare your Super-Pets. Cut each Super-Pet (or ask an adult to help you) around the dotted lines of the Super-Pet pieces. Punch a hole at the top of each one. Fold and glue the halves together.

### STEP 2

Prepare your base. Use your hole punch to make five equally spaced holes around the rim of your paper plate and one in the very middle.

### STEP 3

Put it all together! Thread your yarn or ribbon through the holes at the top of each Super-Pet piece and attach it to the paper plate by threading it through the holes you've made on the rim of the plate.


### STEP 4

To create your mobile, thread your three-inch string of yarn or ribbon through the hole in the middle of the plate and tie a knot on the bottom so it stays put.









# CREATE YOUR OWN SUPER COLLAR

### STEP

IMAGINE what you or your pet's superpower would be.

### STEP 2

DESIGN and COLOR your own symbol of "super-ness."

### STEP 3


Ask an adult to help you CUT OUT the collar along the dotted lines.

### STEP 4

FASTEN your super collar to you or your pet and you're ready to save the day!



# DE LEAGUE OF



# **COLORING PAGES**

